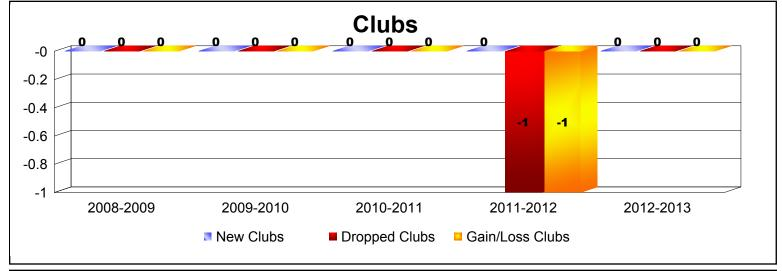
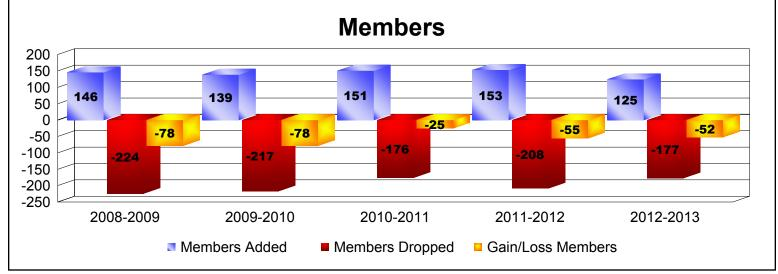
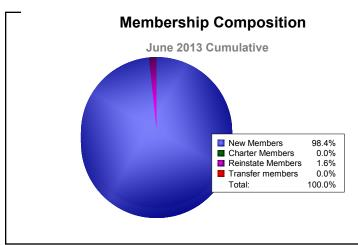
District 334 E

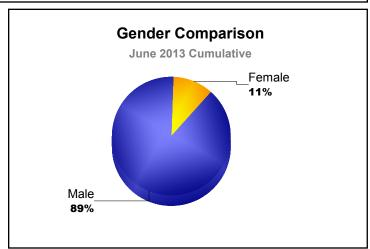
As of June 2013 Cumulative

Year	New Clubs	Dropped Clubs	Gain/ Loss Clubs	New Members	Charter Members	Reinstate Members	Transfer Members	Total Member Added	Total Members Dropped	Gain/ Loss Members
2008-2009	0	0	0	144	0	2	0	146	-224	-78
2009-2010	0	0	0	133	0	4	2	139	-217	-78
2010-2011	0	0	0	150	0	1	0	151	-176	-25
2011-2012	0	-1	-1	151	0	1	1	153	-208	-55
2012-2013	0	0	0	123	0	2	0	125	-177	-52
Average	0	0	0	140	0	2	1	143	-200	-58









MBR0065 Page 1 of 1 9/12/2013 11:20:07AM